Science to Simple: Making Nutrition Science Accessible and Practical



Indiana Academy of Nutrition and Dietetics

Susan (Susie) Kundrat, MS, RDN, LDN Owner, Eat Move Groove, LLC

Clinical Professor Emeritus, University of Wisconsin-Milwaukee Joseph J. Zilber College of Public Health Adjunct Senior Lecturer, University of Illinois Urbana-Champaign Adjunct Instructor, Walla Walla Community College, Walla Walla WA

I have no disclosures related to sponsors or business contracts to report

Science to Simple - Translational Research

- Encourages and promotes multidisciplinary collaboration among laboratory and clinical researchers
- Incorporates the *desires of the general public* with *communities being engaged* to determine their needs for health innovation
- Identifies and supports the adoption of best medical and health practices

Source: Translational Research Institute at University of Arkansas for Medical Sciences - www.tri.uams.edu

Tips for Communicating Science

<section-header><section-header><text><text>

https://foodinsight.org/wpcontent/uploads/2015/11/Harvard-IFIC-Guidelines.pdf



2. Have you put the study findings into context? SCIENCE TO SIMPLE

3. Have you disclosed the important facts about the study?



Know Your Audience

...otherwise known as "Behold the Mighty Ham Ball"

- What is important to your audience or your client/patient?
- What is your audience concerned about? What motivates them? What do they *like to eat*?
- How can science impact people on a daily basis?
 How can implementing recommendations from solid science solve people's problems?
- Our audience must TRUST us as professionals who know what we are talking about.
- We must LISTEN to concerns and challenges of our audience.



Nolan

Gracien

Katherine

Meet our Athletes

Tracy

Meet Nolan

First-year swimmer at The Ohio State University

- 18 years old
- 6'2"
- 200#
- Main Goals:
 - Get stronger
 Swim faster
 - Recover better
 - Win the Illinois State Title in the 200 FREE



Nolan – Nutrition Focus Areas

- 1. Increase total energy intake
- 2. Boost muscle energy during training
- 3. Optimize recovery fuel
- 4. TEAMWORK with Nolan and Mom



Nutritional Needs in the Professional Practice of Swimming

- Aquatic sports include a variety of sport disciplines with varying degrees of metabolic, strength, and technical demands.
- As the displacement speed of the swimmer increases, the drag forces also intensify, requiring an increase in strength as performance levels rise.
- An adequate nutrition and supplement plan can improve the health and performance of swimmers.

Dominguez, R., Sánchez-Oliver, A. J., Cuenca, E., Jodra, P., Fernandes da Silva, S., & Mata-Ordóñez, F. (2017). Nutritional needs in the professional practice of swimming: A Review. *Journal of Exercise Nutrition & Biochemistry*, 21(4), 1–10. https://doi.org/10.20463/jenb.2017.0030

Carbohydrate Intake Recommendations

- 6-8 g/kg/day (2.7-3.6 g/#/day) on days with moderate to high training volume with low intensity.
- 10-12 g/kg/day (4.5-5.5 g/#/day) on days with moderate to high volume high intensity.
- 1-2 g/kg (.5 to 1.0 g/#) of carbohydrate within 3-4 hours of training.

Protein Intake Recommendations

- 1.2 2.0 g/kg/day (.55 .9 g/#/day) depending on level of training and goals.
- 2.0 g/kg/day (.9 g/#/day) when training at high intensity and to maximize power and strength.
- 0.3 g/kg (0.14 g/#) protein intake at meals and snacks 5-6 times per day to maximize protein timing.
- Consume high bioavailable protein sources each day.
- To maximize recovery, ingest 20-25 g of protein with 1 g cho/kg (.5 g/#) after training.

Nutrient Needs - Nolan



Average daily nutrient needs (180#):

CALORIES: 3,500 – 4,000 per day (increase by 1,000+) CARBOHYDRATE: 600 grams or more (3-4 g of carbohydrate per pound per day)

PROTEIN: 180 grams (2.0 grams per kg or 0.9 g of protein per pound per day evenly distributed)

RECOVERY: 90 grams carbohydrate (.5 g of carbohydrate per pound) with 15-30 grams protein post-workout and eat a meal within 1-2 hours

Early Morning and Afternoon Practices – Sample Day

Night before: 2 granola bars + a big handful of peanuts + water Early morning pre-workout: 20-ounce bottle of apple juice + water

Post-workout: Zone bar and 20-ounce bottle of apple juice + water Breakfast: 4 eggs + 4 slices French toast + extra water

Lunch: Steak burrito + water

Snack: Banana + handful of peanuts + handful of Wheat Thins + water Pre-workout: Quesadilla easy on the chicken/cheese + handful


of grapes + 20-ounce apple juice + water

Post-workout: Zone bar + 20-ounce apple juice + water Dinner: 6 ounces grilled chicken breast + side of veggies + potatoes + water



Nolan's Keys to Boost Performance

- ✓ Changing WHEN I eat and knowing WHY I need to eat at certain times
- ✓ Increasing carbs and focusing on refueling every day
- Replacing water with apple juice simple!
- ✓ I eat foods I like and am used to eating
- ✓ Being consistent
- \checkmark I know I am fueling my body well
- ✓ I still go on my donut run every





"I'm kind of known for my apple juice"

-- Nolan

Karyn's Nutrition Tips

- Understanding misconceptions around food like "sugar is bad for you."
- ✓ Offering practical, easy-toimplement solutions at home, at meets, and when we were on the road.
- ✓ Staying in close touch so we could brainstorm food ideas on the road and when we needed to make modifications.
- ✓ "You didn't always give Nolan the answers I thought you would."



2023 Illinois State Champion

200 FREESTYLE!



Meet Tracy

Endurance and Ultra-Endurance runner and walker; health enthusiast

- 62 years old
- 5'0"
- 110-115#

Main Goals:

- Maintain a healthy body
 Continue to be able to run endurance and ultra-endurance
- races
 Stay strong / maintain muscle mass
- Repair tissue / recover from training
- Decrease inflammation



Ultra-Endurance Competition

*Events lasting 6 hours or more

 Ultra-endurance athletes must follow appropriate training regimens and nutritional practices to recover and prepare for daily training and remain injury free and healthy.

*Rehydration after exercise, together with the timing and method of increased food intake to cope with heavy training, are essential for optimal performance.

International Journal of Sport Nutrition and Exercise Metabolism, 2019, 29, 130-140. https://doi.org/10.1123/ijsnem.2018-0255



Tracy – 21 Years Ago!

- 40 years old in 2002
- 5'0" / 105#
- Lifelong athlete
- Marathoner turned 100miler
- Raw foods diet primarily
- Wants to stay lean, stay within 100-105#, and improve energy during training and competition



Daily Fuel Needs

2,850 calories

- Carbohydrate Needs: 10 g cho/kg = 470 grams / 1,880 calories (66% of energy intake)
- Protein Needs: 1.8 g protein/kg = 85 grams / 340 calories (12% of energy intake)
- Fat Needs: 1.5 g fat/kg = 70 grams / 630 calories (22% of energy intake)
- **Based on 2-3 hours of training per day
- Fuel during training: 30+g of carbohydrate per hour
 Recovery fuel: 70 g CHO / 15-20 g PRO within 30-60 minutes and again within 2 hour of heavy training

Food Tidbits

- Homemade sports drink: purified water + pure maple syrup + electrolytes (sodium, potassium, magnesium) worked well
- Raw nuts were a staple for calories
- Sushi 3-4X/week for fish protein
- Sprouted breads ok

Curried Grain and Nut Dish 1 C barley, soaked 3 days 119 C almonds, soaked 12-24 hours,

nched, chopped c sunflower seeds, soaked 5urs c flax seed oil Spike vegetable seasoning

Curry Sauce C almonds, soaked 12-24 hours, lanched 6 oz. punfied water medium sized Fuji apples, cored & iced C raisins

Γ flax seed oil Γ Braggs or to taste nedium sized ripe banana



SUCCESS!

- Across The Years 72-hour run, 2006-2007: Female Winner, 4th overall and broke the 15-year course record with 250.72 miles
- Badwater Ultramarathon: 3rd Female, 2007 in 37:26:44

The Badwater Ultramarathon describes itself as "the world's toughest foot race." It is a 135-mile course starting at 282 feet below sea level in the Badwater Basin, in California's Death Valley. It ends at an elevation of 8,360 feet at Whitney Portal, the trailhead to Mount Whitney.

CURRENT FOCUS

 Optimize meals on a vegan diet.
 Eat intuitively.
 Eat more antiinflammatory foods and nutrients.
 Maintain / build muscle.
 Maximize her body's ability to keep training and competing.





MDPI

Antwo Anti-Inflammatory Properties of Diet: Role in Healthy Aging Kristine Stomsnes ¹, Angela G. Corress ¹, Jenny Lehmann ^{2,3}, Juan Gambini ^{1,4}



- Inflammation is acutely activated by infections, trauma, toxins, or allergic reactions.
- However, if it becomes chronic, inflammation can end up stimulating the development of diseases such as cardiovascular disease, autoimmune disease, neurological disease, or cancer.
- Additionally, during aging, inflammation becomes increasingly more chronic.

Stromsnes, K., Correas, A. G., Lehmann, J., Gambini, J., & Olaso-Gonzalez, G. (2021). Anti-inflammatory properties of diet: Role in Healthy Aging. *Biomedicines*, 9(8), 922. https://doi.org/10.3390/biomedicines9080922

Key points

- Inflammation is a key physiological process in immunity and tissue repair.
- As we age, inflammation becomes more chronic.
- Specific foods have anti-inflammatory properties, especially fruits, veggies, whole grains, fish, nuts, seeds, legumes, and oils.
- A combination of foods rich in compounds with anti-inflammatory activity could exert beneficial effects during aging and in pathologies associated with inflammation and in reducing detrimental effects of foods with proinflammatory activity.
- Anti-inflammatory foods in our diet could help alleviate the inflammatory processes derived from diseases and suboptimal diets and promote healthy aging.



Phytochemicals

Carotenoids Limonoids Glucosinolates Terpenoids Polysaccharides Phytosterols Polyphenols Phytoestrogen Fibers Saponins

FOODS TO EAT MORE OFTEN TO LOWER INFLAMMATION

PRODUCE - Dark, leafy greens, especially beet greens, Swiss chard, and cooked spinach

Berries - blueberries, blackberries, strawberries, raspberries, and other berries

 $Citrus\ fruits\ -\ including\ oranges,\ tangerines,\ and\ grapefruit$

Tart cherry juice cauliflower broccoli cabbage cherries tomatoes mushrooms beets peppers grapes

PROTEINS - Nuts - especially walnuts, peanuts, cashews, almonds, macadamia nuts, pecans, hazelnuts, and nut butters

Seeds - especially sunflower seeds, pumpkin seeds, ground flax seeds, chia seeds, hemp seeds, sesame seeds, and seed butters

Fish, especially salmon, tuna, herring, sardines, trout, tilapia, shad, mullet, and pollock $% \left({{{\rm{T}}_{\rm{s}}} \right)$

Dried beans and peas (legumes) – especially lima beans, Adzuki beans, white beans, black beans, lentils, and hummus Eggs

GRAINS AND STARCHES - White, yellow, and purple potatoes sweet potatoes and yams whole grain cereals whole grain bread Whole grains like rye, barley, quinoa, and couscous

FATS - Avocados and avocado oil

Fish, especially salmon, tuna, herring, sardines, trout, tilapia, shad, mullet, and pollock

Nuts - especially walnuts, peanuts, cashews, almonds, macadamia nuts, pecans, hazelnuts, and nut butters

Seeds - especially sunflower seeds, pumpkin seeds, ground flax seeds, chia seeds, hemp seeds, sesame seeds, and seed butters

Oils - especially extra virgin olive oil (EVOO), safflower oil, grapeseed oil, sesame oil, and canola oil

LOVE FOODS and EXTRAS - Dark chocolate! Try a 1-ounce piece lack and green tea turmeric garlic ginger herbs and spices



Tracy's Diet

• Vegan

- Raw foods 25-50% of meals
- Gluten-free
 Tempeh, legumes, nuts, seeds, and hemp hearts
- Avocados and olives
- Sweet potatoes and rice
- Fresh, local foods
- Foods to boost energy for training and maximize health and recovery
- Foods to enhance well-being and longevity



Tracy's Routine

- Fresh, local foods
- Homemade gel for training and races
- Meals =
 - Colorful fruits and veggies
 - Vegan proteins
 - GF Grains
 - Healthy fats
 - Flavor!

<u>Colors</u>	Fruits and Veggies	
Green	Broccoli, Brussels Sprouts, Bok Choy, Cauliflower, Cabbage, Kale, Collards, Mustard Greens, Green Peppers, Kiwi, Spinach, Limes, Leeks, Avocados	
Orange/Yellow	Oranges, Tangerines, Yellow Grapefruit, Peaches, Lemons, Papaya, Pineapple, Nectarines	
Red/Purple	Red Grapes, Purple Grape Juice, Cherries, Berries, Plums, Prunes, Raisins	
White	Onions, Chives, Garlic	

Nutrition F	acts	
Serving Size	0.3 × ful	I recip
Amount Per Serving		3 15 15
Calories	4	04.7
STATES STATES	% Da	ily Value
Total Fat	22.6 g	29 %
Saturated Fat	2.5 g	13 %
Trans Fat	0 g	
Cholesterol	0 mg	0%
Sodium	758.1 mg	33 %
Total Carbohydrate	49.4 g	18 %
Dietary Fiber	5.7 g	20 %
Total Sugars	35.8 g	
Added Sugars	16.3 g	33 %
Protein	6 g	
Vitamin D	0 mcg	0%
Calcium	47.1 mg	4%
Iron	1.8 mg	10 %
Potassium	318.3 mg	7.%

Tracy's fueling plan during training and competition

Homemade Gel (3 4-ounce servings) • 1 cup raw nuts

1 cup dates or figs or fruit
1 teaspoon Himalayan salt
1 cup water





Tips from Tracy

*Enjoy a wide variety of fresh foods!

 *Every athlete is different in terms of what they can tolerate in training and competition (solids, liquids, specific foods, gels, bars, and drinks)
 *Be open to exploring alternative options to traditional endurance products with athletes (drinks, gels, homemade bars).

arnietes (drinks, geis, nomemade bars). *Be positive about and open to athletes' individual food preferences and personal

Meet Gracien

Graduate student – University of Arkansas

- · 23 years old
- 6'0"
- 250#
- Main Goals:
 Lose extra weight he gained for his sport (30-40#)
 - Eat to boost overall health and well-being instead of to get bigger
 - Maintain muscle mass while getting leaner
 - Move from strength and power to fitness and health





FOCUS AREAS

1. Decrease calories from 4,000+ per day to ~3,000

2. Maximize protein to help maintain lean mass while losing bodyfat

3. Optimize anti-inflammatory foods to help with healing and recovery

4. Plan and cook more meals at home

Systematic review and meta-analysis of protein intake to support muscle mass and function in healthy adults

- Untrained or trained healthy men and women 18 or older from 74 randomized control trials.
- Does increased protein intake improve lean body mass in young and old healthy adults?
- The recommended protein intake worldwide for healthy adults is in the range of 0.8-0.9 g protein/kg body weight/ per day.
- A higher protein intake (1.2 1.6 g/kg/day) has been recommended to maintain or increase lean body mass in young and old adults.

Nunes, E. A., Colenso-Semple, L., McKellar, S. R., Yau, T., Ali, M. U., Fitzpatrick-Lewis, D., Sherifali, D., Gaudichon, C., Tomé, D., Atherton, P. J., Robles, M. C., Naranjo-Modad, S., Brann, M., Landi, F., & Phillips, S. M. (2022). Systematic review and meta-analysis of protein intake to support muscle mass and function in healthy addits. Journal G. Cochevio, surrogenia and Macket 3(2), 795–810. https://doi.org/10.1002/jcsm.12922

Results

- Additional protein ingestion of 1.6 g of protein/kg/day or higher in younger (<65 years) subjects led to small increases in lean mass when combined with resistance exercise.
- The effect on increases in lean body mass in older (65 years or older) adults with protein intakes of 1.2 to 1.59 g of protein/kg/day was significant.
- Overall, the effect of protein intake on lean body mass was more pronounced in younger subjects.
- Factors including protein intake per meal may also affect results.

Fueling for the Field: Nutrition for Jumps, Throws, and Combined Events

Nutrient and Energy Requirements	Daily
Calories	3,600 – 5,400
Protein	1.5 to 2.2 g/kg
Carbohydrate	5.0 to 8.0 g/kg
Fat	0.8 to 1.5 g/kg

Sygo J, Kendig Glass A, Killer SC, Stellingwerff T. Fueling for the Field: Nutrition for Jumps, Throws, and Combined Events. Int J Sport Nutr Exerc Metab. 2019 Mar 1;29(2):95-105. doi: 10.1123/ijsnem.2018-0272. Epub 2019 Mar 13. PMID: 30676152.

Higher Protein Diets and Weight Loss

- In a meta-analysis reviewing protein intake and weight loss, higher-protein diets were found to aid with weight loss.
- Protein intakes of 1.2 to 1.6 g/kg/day were considered "high protein."
- Specific protein quantities of at least 25-30 grams of protein per meal are also recommended.
- Higher-protein diets were noted to result in improvements in appetite, body weight management, cardiometabolic risk factors, and overall health outcomes.

Leidy HJ, Clifton PM, Astrup A, Wycherley TP, Westerterp-Plantenga MS, Luscombe-Marsh ND, Woods SC, Mattes RD. The role of protein in weight loss and maintenance. Am J Clin Nutr. 2015 Jun;101(6):13205-1329S. doi: 10.3945/ajcn.114.084038. Epub 2015 Apr 29. PMID: 25926512

I STATE

Gracien's Plan

- Move from strength (size) and power to strength (lean) and fitness
- "It's less about eating as much as I can and more about eating to be healthy"
- Decrease inflammation chronic injuries
- Recover and repair
- Feel better / less pain
- Cook more on my own!



Gracien's Plan

- Recommended protein intake for weight loss / and to maintain lean mass – 1.4 g/kg/day or 160 grams per day.
- Divide protein into three meals and recovery fuel after workouts:
 - 40 grams with breakfast
 - 40 grams with lunch
 - 40 grams with dinner
 - 40 grams for recovery from Gracien's 1-hour workout



Easy Budget-Friendly Protein Options

- Milk
- Greek yogurt
- Cheese and cottage cheese
- Eggs
- Canned beans
- Nuts
- Nut butters
- Seeds
- Poultry, fish, and meat in bulk
- Canned tuna and salmon
 Skillet meals; crock pot meals

Southwest Skillet Meal

Preparation time: 5 minutes Cooking time: 10-12 minutes Number of servings: 6

Ingredients

- 1-pound lean ground turke
 ground beef (at least 90%
 1 15-ounce can tomato sai
- 1 green pepper
 1 red or yellow pepper



- 1 ½ cups elbow macaroni whole grain macaroni)
 ½ cup shredded cheddar o
- 1 ½ cups water



FAST SIMPLE MEALS

- 2 cups produce
- 4 ounces protein
- Whole grain
- Healthy fat



Breakfast

1 cup orange juice 1 banana 1 cup low fat milk with coffee 3 scrambled eggs 2 slices whole grain toast/jam

Lunch

1 apple 1 cup baby carrots Turkey and cheese sandwich on whole grain bread with avocado spread and veggies Cookies

Dinner

2 cups steamed broccoli 4 ounces grilled chicken 1 cup whole wheat pasta/sauce Whole grain bread/olive oil

Recovery Smoothie

1 cup pineapple juice 1 cup frozen peaches 1 scoop protein powder ½ cup Greek yogurt 2 T chia seeds Ice



Meet Katherine

*World Champion speed skater *Two-time Olympic medalist in the 2010 Olympics - speed skating *Health and well-being advocate

*34 years old *HEALTHY!

Main Goals:

- Enjoy eating and moving my body
- Cook real food food from my Grandma's kitchen!
 Enjoy life that is wellness
 - oriented vs. performanceoriented

Katherine as a teen athlete!

- Main Goals:
 Eat to fuel workouts and maximize fitness
 - Continue to improve and win competitions
 - At 16, moved to Michigan and trained with Junior US Speed Skating team



Katherine heading into the 2010 Winter Olympics



Nutrition Challenge Areas as an Olympic Speed Skater

 Sustain high performance at the elite level.
 Balance success with maintaining a healthy body.
 Eating enough to fuel her body and its high while meeting bodyfat and weight goals.



Challenges for Katherine

*Pressure to change eating habits (amount and specific foods) to mirror the fastest skaters.

- *Maintain low body fat percentage that required limiting intake. *Less weight = being faster on the
- ice?
- *High-pressure eating in in groups. *Chronic injuries.
- *Amenorrhea.
- *Low energy for training.



What is REDs?

- Relative Energy Deficiency in Sport
- "The syndrome of REDs refers to *impaired physiological function* including, but not limited to, metabolic rate, menstrual function, bone health, immunity, protein synthesis, and cardiovascular health caused by *relative energy deficiency*."

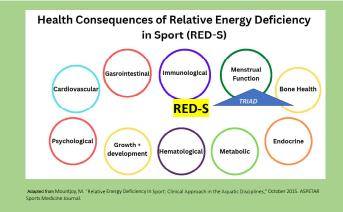
Mountjoy M, Sundgot-Borgen JK, Burke LM, Ackerman KE, Blauwet C, Constantini N, Lebrun C, Lundy B, Melin AK, Meyer NL, Sherman RT, Tenforde AS, Kkingkand Toxtvett M, Budget R. ICC consensus datement on relative energy deficiency in sport (RED-5): 2018 update. Br J Sports Med. 2018 Juny;5111):637-796. doi: 10.1136/bjenstr-2018-09199.17

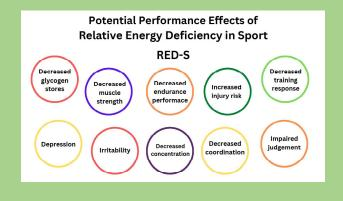
Relative Energy Deficiency in Sport

 "The cause of this syndrome is *energy deficiency relative to the balance* between dietary energy intake and energy expenditure required for health and activities of daily living, growth and sporting activities."

Low Energy Availability (LEA)

· Low energy availability occurs when an individual's dietary energy intake is insufficient to support the energy expenditure required for health, function, and daily living, once the cost of exercise and sporting activities is taken into account.





UPDATED IOC Consensus Statement on REDs

- Since the 2018 REDs consensus, there have been more than 170 original research publications advancing the field of REDs science.
- Focus areas of research include the role of low carbohydrate availability, the relationship between mental health and REDs, and the impact of LEA on male athletes.
- A new Physiological Model and REDs Clinical Assessment Tool-Version 2 are introduced in this paper to facilitate the detection and clinical diagnosis of REDs.

Mountjoy M, Ackerman KE, Bailey DM, et al 2023 International Olympic Committee's (IOC) consensus statement on Relative Energy Deficiency in Sport (REDs) British Journal of Sports Medicine 2023;57:1073-1097.

INJURIES: Correlation between menstrual irregularity (MI) and musculoskeletal injury (INJ)

- 249 female athletes from 3 high schools
- Competed in 33 interscholastic, school-sponsored sports teams dance teams, cheerleading, or pompom squads during 2006-2007 school year.
- Prevalence of MI and INJ were 19.7% and 63.1%.
- Athletes who reported MI sustained a higher percentage of severe injuries.
- Athletes with MI were almost 3 times more likely to sustain an injury resulting in 7 or more days lost from sport than those with 7 or fewer days lost from sport.

Thein-Nissenbaum JM, Rauh MJ, Carr KE, Loud KJ, McGuine TA. Menstrual irregularity and musculoskeletail female high school athletes. J Athl Train. 2012 Jan-Feb;47(1):74-82. doi: 10.4085/1062-6050-47.1.74. PMID 22482523; PMID: PMIC341818. keletal injury in

Assessment and Management - Sports Dietitians in Australia

55 Sports Dietitians in Australia were surveyed about their assessment and management practices when working with athletes at risk for low energy availability.

- Athletes at risk most frequently presented with:
- Recurrent injury or illness (63%)
- Inability to meet daily energy requirements due to reduced dietary intake (63%)

Sports Dietitians most often assess

- Dietary intake (90%)
 Menstrual dysfunction (89%)
 Training load (75%)
- Sports Dietitians most often monitored:
- Residual (ongoing) fatigue (96%) Training performance (92%)
- Recovery between sessions (92%)

Bowler AM, Coffey VG, Cox GR. Sports Dietitian practices for assessing and managing athletes at risk of low energy availability (LEA). J Sci Med Sport. 2022 Jun;25(6):460-465. doi: 10.1016/j.jsams.2022.02.002. Epub 2022 Feb 16. PMID: 35272936.

What Concerns Do Sports Dietitians Most Commonly See with REDs?

- Amenorrhea
- **Bone Stress injuries**
- Other sports-related injuries
- **Recurrent Illnesses**
- Interruption in competition Mood disturbances
- Extreme fatigue
- Gastrointestinal problems Underweight
- Under-fat
- Restrictive behaviors



ennie Zabinsky, M.Ed., RD Dwner - Bliss Nutrition Consultant - Virginia Tech Athletics



Take Home Messages from Katherine

- Be aware of the "5 Ring Fever" and the constant pursuit of winning at all cost. As sports professionals, treat the WHOLE athlete, not just the numbers.
- Challenge fat shaming and unrealistic weight and body composition goals.
- Be a resource and a support for athletes' health as well as their performance.
- Be aware of what your athletes are doing to meet their performance goals. Providing positive reinforcement for doing well might encourage athletes to restrict or avoid foods if it helped them get to this point.
- Encourage times where athletes can be less focused on their food and enjoy eating for pleasure.
- Encourage mindful eating.



How do we help clients, patients, and consumers eat well, move their bodies in ways that feel good to them, and support personal well-being to nurture a vibrant **HEALTH SPAN?**

Advanced Clinical Dietitian - Athletic

Northwestern Medicin

143-127

Employ simplicity and positivity to foster simple wellness opportunities each day

Current Fruit and Vegetable Intake in the US

- 12 3% of adults meet the 1 5 2 cups of fruit recommended per day
- 10.0% of adults meet the 2 3 cups of vegetables recommended per day
- 2 cups each meal provide simple options!



Fruits, vegetables, and health: A comprehensive narrative, umbrella review of the science and recommendations for enhanced public policy to improve intake

- Optimal consumption of fruits and vegetables can help reduce inflammation, prevent effects of various chronic diseases, and extend life expectancies along with an individual's healthy years.
- Current global intakes of fruit and vegetables are severely below recommendations
- Eat least 2 servings of fruit and 3 servings of vegetables a day.
- Optimal consumption of produce resulted in a 56% reduction in all-cause mortality
- Diet has been suggested to be a more important factor associated with disease burden in the United States than both physical activity and BMI.

Wallace, T. C., Balley, R. L., Blumberg, J. B., Burton-Freeman, B., Chen, C. O., Crowe-White, K. M., Drewnowski, A., Hooshmand, S., Johnson, E., Lewis, R., Murray, R., Shapates, S. A., & Wang, D. D. (2019). Fullis, wegetables, and health: A comprehensive narrative, umbrella review of the science and recommendations for Fnhaned Public Policy to Impove Insite. *Critica Reviews In Rod Science and Nutrition*, 60(3), 2174–2111. https://doi.org/10.1009/10403982 2019.162258

Fruit and vegetable consumption and all-cause, cancer and CVD mortality: analysis of Health Survey for England data

- Review of over 65,000 participants 35 years or older in the 2001-2008 Health Surveys for England
- · Fruit and vegetable intake was associated with reduced all-cause mortality (0.67 HR for consumption of 7+ portions a day)
- Fruit and vegetable intake was associated with reduced cancer and cardiovascular mortality
- · Vegetables may have a stronger association with reduced mortality than fruit
- Consumption of vegetables or salad was most protective

Oyebode O, Gordon-Dseagu V, Walker A, et al Fruit and vegetable consumption and all-cause, cancer and CVD mortality: analysis of Health Survey for England data J Epidemiol Community Health 2014:68:856-862.

KEY PRODUCE GROUPS FOR HEALTH

Food groups	Examples
Cruciferous vegetables	Broccoli, cauliflower, cabbage, kale, arugula, Bok choy, turnips, watercress, rutabaga, and collard greens.
Dark-green leafy vegetables	Kale, turnip greens, cabbage, broccoli, Swiss chard, spinach, mustard greens, and romaine lettuce.
Citrus fruits	Oranges, tangerines, lemons, limes, grapefruit, kumquats, and pomelos.
Dark-colored berries	Blackberries, raspberries, and blueberries.

Thank You!



Indiana Academy of Nutrition and Dietetics
Alex Dalziel – research assistant
Nolan Miller
Tracy Thomas
Gracien Jules
Katherine Reutter-Adamek

More Science to Simple?

Stay in contact with Susie for more Science to Simple "research to practice" recommendations and newsletter.

Contact Susie at:

www.eatmovegroove.com Susie@eatmovegroove.com @eatmovegroove Eat Move Groove on YouTube



References

Mountion M, Sundgot-Borgen JK, Burke LM, Ackerman KE, Blauwet C, Constantin N, Lebrun C, Lundy B, Melin AK, Meyer NL, Sherman RT, Tenforde AS, Klungland Torstvet M, 099539. MUID: 29775358. Image: Exploration of the sensing deficiency in sport (RED-5): 2018 update. Br J Sports Med. 2018 Lin 32(11):557-697. doi: 10.1136/jsports-2018-Braux, B, A, Colesso Sample, L., McKelles S, N, WJ, L. NH, U. Fitzpitcheview, S, Sherilla, D, Gaucichon, C., Tomo, D, Acherton, P.J., Rodels, M. C., Narol, S., Storgenin and Muies, J201, 995-810. https://doi.org/10.1002/jcm.12220 Opebode O, Gordon-Desagu, Y, Waller A, *et al.* Privat and vegetable consumption and all-cause, cancer and CVD mortality: analysis of Health Survey for England data. *J Epidemiol Community Health J, Storgenin J, Gambioland J, Common J, Cambioland J, Charles J, Charles J, Charles J, Charles J, Charles J, Storgenin J, Gambioland, C., Tongenin, JJ, Gambioland, C., Tongenin, J, Gambioland, J, Millo, 390/5017621 Storgening, K., Correas, A. C., Lehman, J., Gambioli, J, & Olazo-Gonzalez, G. (2021). Anti-inflammatory properties of det: Role In Healthy Aging. <i>Biomedicines*, 9(8), 922. https://doi.org/10.1016/j.scb.5640212. https://doi.org/10.1016/j.scb.5640212. https://doi.org/10.1016/j.scb.5640212. https://doi.org/10.1016/j.scb.56402112. https://doi.org/10.1016/j.scb.56402112. https://doi.org/10.1016/j.scb.56402112. https://doi.org/10.1016/j.scb.56402112. https://doi.org/10.1016/j.scb.56402112. https://doi.org/10.1016/j.scb.56402112. https://doi.org/10.1016/j.scb.56402112. https://doi.org/10.1016/j.scb.54021. https://doi.org/10.1016/j.scb.54021. https://doi.org/10.1016/j.scb.54021. https://doi.org/10.1016/j.scb.54021. https://doi.org/10.1016/j.scb.54021. https://doi.org/10.1016/j.scb.54021. https://doi.org/

Febx41(1):74-82. doi: 10.085/1062-6050-47.1.74. PMID: 22488233; PMCID: PMC3418118.
Translational Research Institute at University of Arkanas for Medical Sciences - <u>www.tri.amm.edu</u>
Wallace, T. C., Bailly, R. L., Blumber, J. B., Burton-Freeman, B., Chen, C. O., Crowe-White, K. M., Drewnowski, A., Hooshmand, S., Johnson, E., Lewis, R., Murray, R., Shapses, S. A., & Wang, D. D. (2019). Fruits, vegetables, and health: A comprehensive narrative, umbrella review of the science and recommendations for Enhanced Public Policy to improve intake. *Critical Reviews in Food Science and Nutrino*, 60(13), 2174-211. https://doi.org/10.1080/1040832.0101.652258